# KHARUPETIA COLLEGE 2.7.1 STUDENT SATISFACTION SURVEY SESSION-2022-23

# **CRITERION II – TEACHING-LEARNING AND EVALUATION**

Students Satisfaction Survey (SSS) was conducted through Google forms online among the students of the college through a structured questionnaire. The questionnaire has been framed based on NAAC guidelines. Students have rated the questions in a scale of 0 to 4. The summary is displayed on the college website and it is also presented in the IQAC meeting.

### **About Questionnaire:**

The questionnaire was based on the Likert scale where the responses are scaled on a scale of 0 to 4, with the most positive response being rated as 4 and the most negative response being rated as 0. The survey is a part of the second criterion on Teaching-Learning and Evaluation, out of the seven NAAC criteria. The questionnaire consists of several facets of the teaching-learning process. Questions vary from specific teaching skills of the teacher to his/her overall approach to the educational process. Specific skills of the teacher like subject knowledge, communication skills, class preparation, and use of ICT tools are part of the questionnaire. The overall approach of the teacher and institution with respect to providing the right environment, motivation, interpersonal relationships, feedback, etc. forms the second major component of the questionnaire. Twenty of the twenty-one questions are objective in nature, while one question is open-ended to draw observations and suggestions for improvements of the institution.

#### Analysis of questionnaire:

There are twenty objective questions in the questionnaire and one open-ended question.

## Analysis of objective questions:

There are twenty objective questions and students will respond on a scale of 4 to 0, with the most positive response rated as 4 and the most negative response rated as 0.

#### Analysis of the open-ended question:

The students are asked to give three observations/suggestions to improve the overall teaching-learning experience in the institution. The analysis would be carried out by aggregating the most occurring suggestions in the student responses. This would provide an idea of the most general expectations, observations, and suggestions from the students.

No. of Responses Received for the (SSS) Survey = 507

**GENDER WISE BREAK-UP:** 

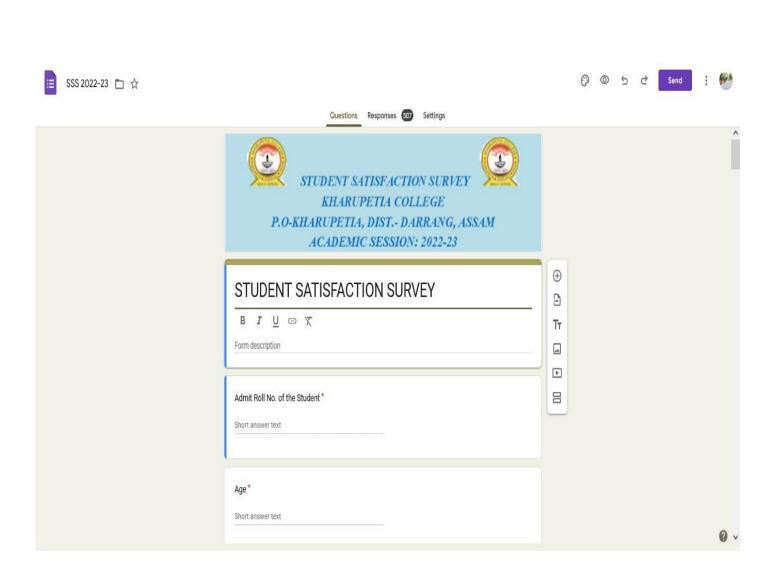
Male Respondent: 245

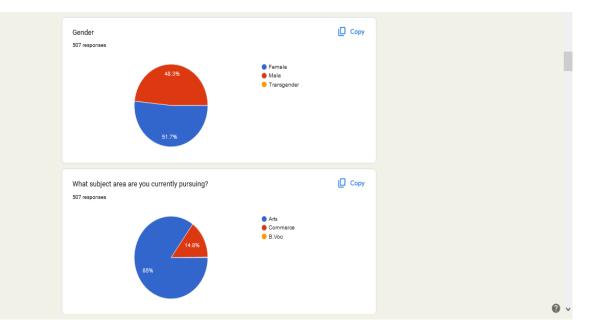
**Female Respondent: 262** 

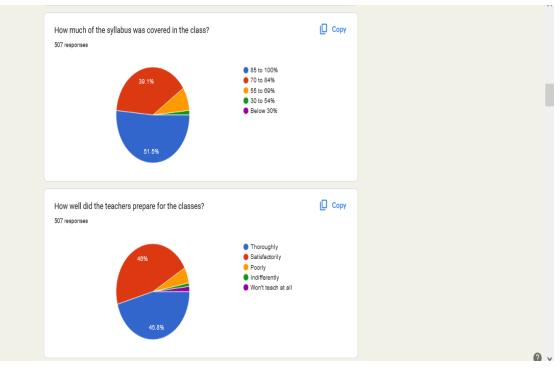
**STREAM WISE BREAK-UP:** 

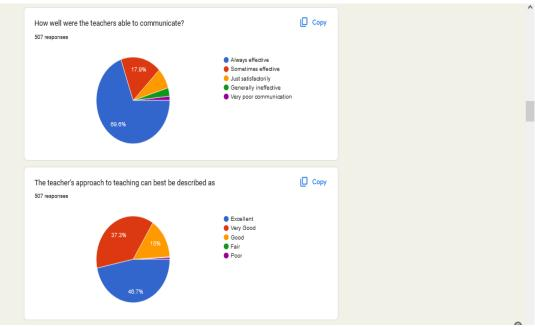
Arts: 431

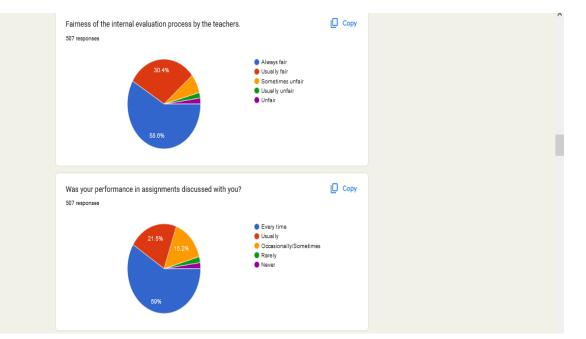
Commerce: 75

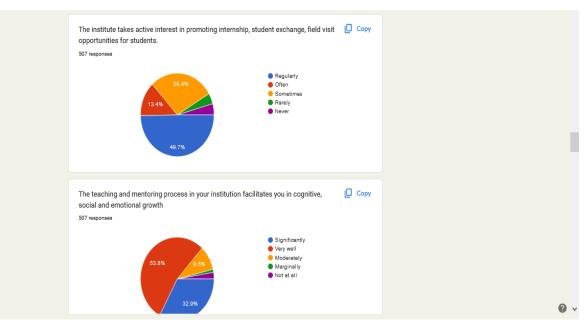


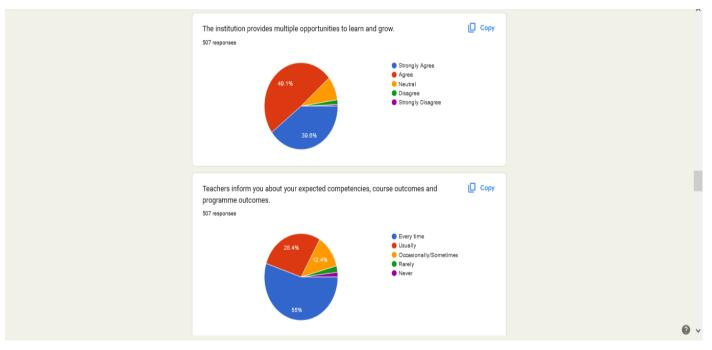




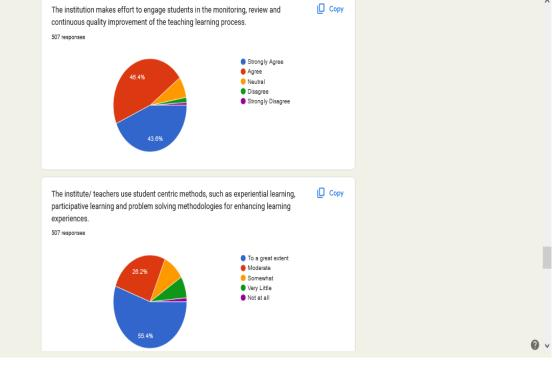














ive three observation / suggestions to improve the overall teaching – learning experience in you nstitution. ( Three Points) <sup>37 responses</sup>	ır
Very good	^
No	
3	
Good	
Yes	
Very good	
<ol> <li>Our Kharupetia College teachers provide various suggestions to solve educational problems at any time.</li> <li>We take various suggestions with the teachers to solve the problems of education in a friendly manner.</li> <li>Sir provides quality education to all of us</li> </ol>	
1.0ur College Should make more digital.	×

thalita .

Principal Kharupetia College Kharupetia, Assam